







- Canopy galvanized and after industrial powder coated painted
- 4x2320W HIGH EFFICENCY ITALIAN MADE LED HEADS
- Hydraulic winch
- Multi-directionally adjustable and tiltable by hands floodlights
- Telescopic vertical galvanized mast
- Rubber pad locks on each side of the sections mast to avoid grip during up& down movement
- 133wires 6mm stainless steel ropes
- 8m maximum height
- 340° max mast rotation
- Very compact dimensions for easy handling & transportability
- Easy accessibility thanks to big wings side doors
- 12pcs in a 40″ HC container
- 15pcs in a truck
- Welded central lifting eye
- Side and back forklift pockets for effective easy handling
- Plug & Play color coded cables and connectors for frontal panel, engine & alternator easy maintenance
- Guided main coiled cable to avoid damage and short circuits during tower operations
- Electrical connection box placed in the top of the T-bar & protected from a cover
- Control panel c/w DSE 401
- Setting Digital Timer as std feature
- 4 \* 10A 1 pole Circuit breaker to switch on- off each LED heads
- 1 \* 20A 1 pole breaker
- 1 \* 20A 2 poles breaker
- 1 \* 20A GFCI
- 1 \* 50A Twist lock
- Alarms for engine protections against overload
- External emergency stop button
- Wind stability up to 80Km/h
- 2 extractable stabilizers to improve stability of the tower
- 1 front jack leg fitted on a draw bar
- On board bubble levels for guidance during stabilization
- Unit fitted on homologated rod tow trailer c/w rear tail lights and side reflectors
- Side reflectors and rear tail lights that will flash automatically when the engine is running as a warning advice that the unit is working

# <u>APPLICATIONS</u>

- Special events
- 👌 Rural & hard to reach areas
- Emergency response
- Construction & work sites
- 1 Gas,oil & mining operations
- Military applications



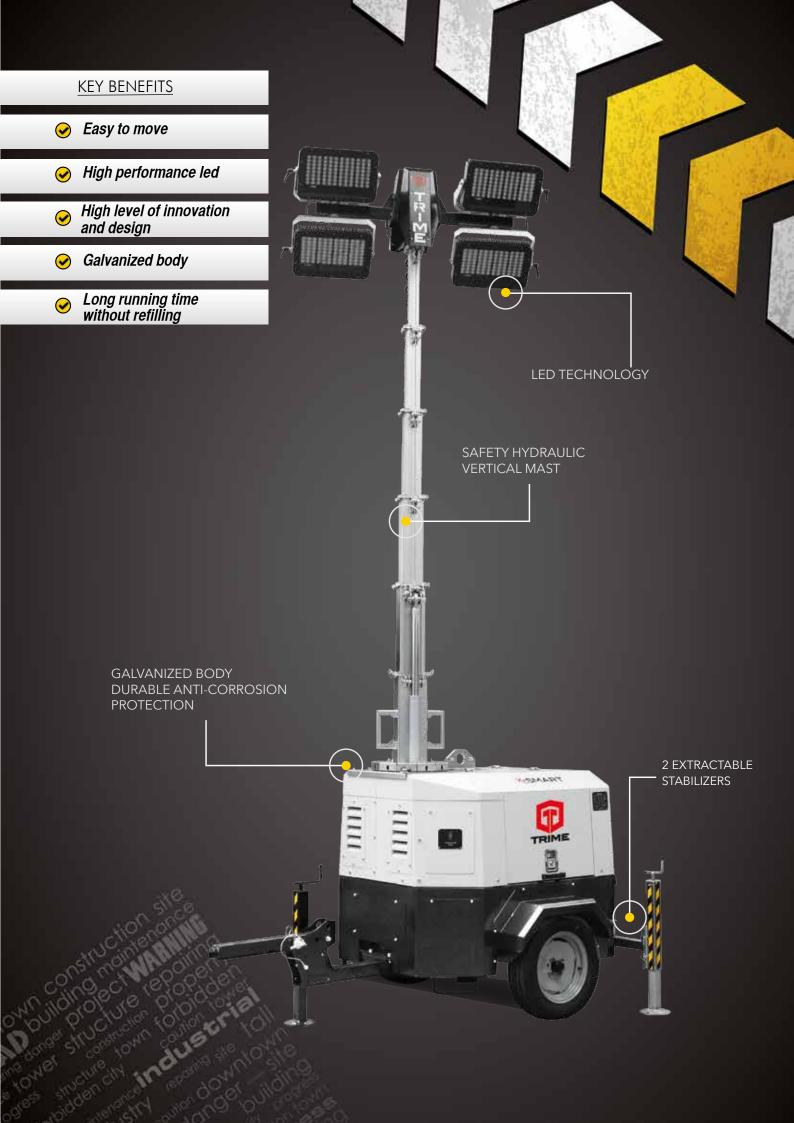
## Ease of transport and handling



15 Units Per Truck



You can place 15 units on a single vehicle thanks to one of the compactest footprints on the market.



#### technical data

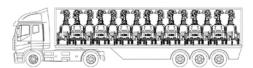
Dimensions & wei	ight	
Dimensions min. (mm)		1860 x 1420 x 2500
Dimensions max. (mm)		2440 x 2724c x 8500
Total weight without fuel		956K
LED Heads		
led type		4x320W
type of lamps		4 LED
degree of protection		IP65
Color		5000K
life estimated		>50.000h
operating temperatures		-30°; +45°C
type of glass	temperate t	ransparent; thickness 5mm
construction featu	ires	Die Cast aluminum body,
		nted with polyester coated on powder anthracite color

Alternator	
Model	Synchronous
Frequency (Hz)	60
Insulation class	Н
Degree of protection	IP21
Output	110-220V – 4,2Kva
Auxiliary outlets	1 kVA

Engine	
Model	Kubota Z482 -E4B
Fuel	Diesel
r.p.m	1800
Tank capacity (I)	175
Running time (h)	270
Noise level (dBA) at 7m	65
Fuel Consumption	0,65 l/h

Standard load delivery


#### 15 sets



Units Per Truck

Illuminated area

5000 sqm





### Lighting Tower Specialist

## TRIME s.r.l.

Strada per Robecco, snc 20081 Cassinetta di Lugagnano (MI) - Italy Tel. +39 02 942 1724 Sales Dept. +39 0382 406 252 www.trime.it - info@trime.it 105

75